# RESTRUCTURING PROCESS

Ferguson-Florissant School District

May

- Stakeholder Coffees

May

June & July

- Stakeholder Coffees

- Facilities Assessment

Results

August

- Community Engagement

September

Ongoing CommunityEngagement

September

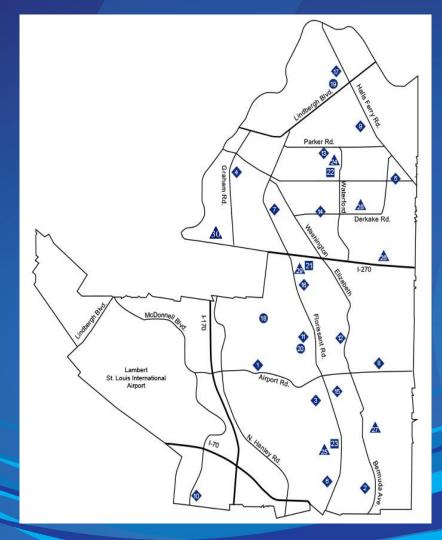
- Ongoing Community Engagement

October

- Presentation to Board

## Redistricting and Facilities Master Plan

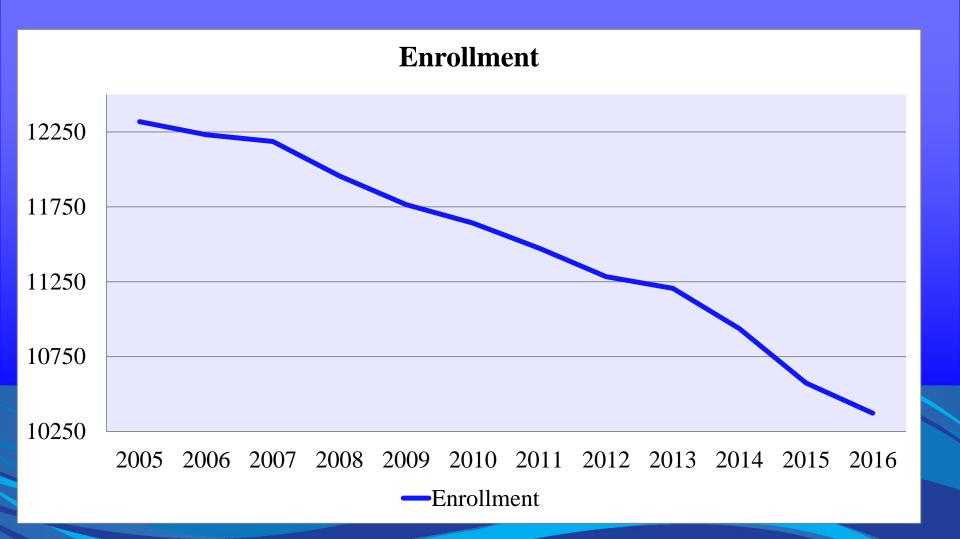
- Equity: Assure that all students are given access and support to attain a high school education that prepares them for college and/or career as they choose
- Fiscal Responsibility: Assure the board and administration are making decisions that effectively and efficiently put tax dollars to use for educating ALL children well (ready for college and/or career)



#### District Facilities

- 1. Airport Elementary
- 2. Bermuda Elementary
- 3. Central Elementary
- 4. Combs Elementary
- 5. Commons Lane Elementary
- 6. Cool Valley Elementary
- 7. Duchesne Elementary
- 8. Griffith Elementary
- 9. Halls Ferry Elementary
- 10. Holman Elementary
- 11. Johnson-Wabash Elementary
- 12. Lee-Hamilton Elementary
- 13. Parker Road Elementary
- 14. Robinwood Elementary
- 15. Vogt Elementary
- 16. Walnut Grove Elementary
- 17. Wedgwood Elementary

- 18. Berkeley Middle
- 19. Cross Keys Middle
- 20. Ferguson Middle
- 1. McCluer High
- 2. McCluer North High
- 3. McCluer South-Berkeley High
- Administration Center
- 2. Challenger Learning Center
- 3. Little Creek Nature Area
- 4. Plant Department
- Mark Twain Student Support Center
- 6. Transportation Department
- 7. STEAM Academy

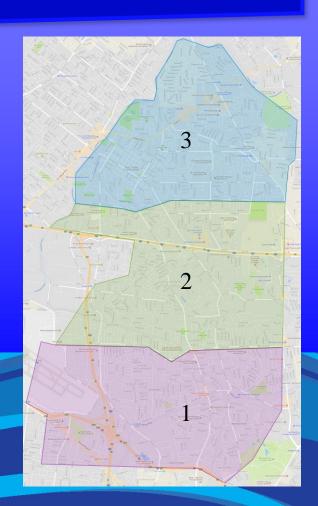


### Option 1

| Area 2 |            |  |
|--------|------------|--|
| Grades | Enrollment |  |
| 9-12   | 1163       |  |
| 6-8    | 951        |  |
| 3-5    | 995        |  |
| P-2    | 1106       |  |

| Area 3 |            |  |
|--------|------------|--|
| Grades | Enrollment |  |
| 9-12   | 1051       |  |
| 6-8    | 711        |  |
| 3-5    | 751        |  |
| P-2    | 1038       |  |

| Area 1 |            |  |
|--------|------------|--|
| Grades | Enrollment |  |
| 9-12   | 784        |  |
| 6-8    | 593        |  |
| 3-5    | 694        |  |
| P-2    | 863        |  |



### Option 2

| Area 2 |            |  |
|--------|------------|--|
| Grades | Enrollment |  |
| 9-12   | 1441       |  |
| 7-8    | 723        |  |
| 6      | 362        |  |
| 3-5    | 1116       |  |
| P-2    | 1476       |  |

| Area 1 |            |  |
|--------|------------|--|
| Grades | Enrollment |  |
| 9-12   | 1557       |  |
| 7-8    | 780        |  |
| 6      | 390        |  |
| 3-5    | 1324       |  |
| P-2    | 1531       |  |



### Option 3

| Enrollment |  |
|------------|--|
| 723        |  |
| 362        |  |
| 4440       |  |

1116

1476

Area 2

Grades

7-8

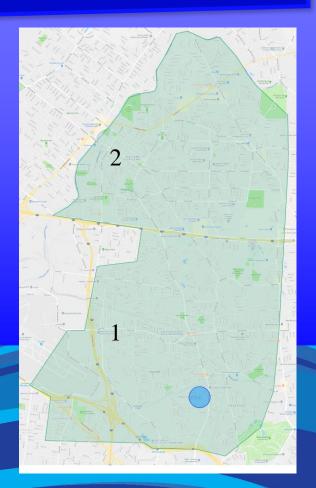
6

3-5

P-2

| One High School |            |  |
|-----------------|------------|--|
| Grades          | Enrollment |  |
| 11-12           | 1519       |  |
| 10              | 739        |  |
| 9               | 740        |  |

| Area 1 |            |  |
|--------|------------|--|
| Grades | Enrollment |  |
| 7-8    | 780        |  |
| 6      | 390        |  |
| 3-5    | 1324       |  |
| P-2    | 1531       |  |



### DECIDING FACTORS

